Phosphorylated isothioureas. I. Preparation and properties of N-(O,O-dialkylthiophosphoryl)-S-alkyl substituted isothioureas

^aĽ. KURUC, ^aŠ. TRUCHLIK, and ^bŠ. KOVÁČ

^aResearch Institute of Agrochemical Technology, 810 04 Bratislava

^bDepartment of Organic Chemistry, Slovak Technical University, 880 37 Bratislava

Received 17 August 1976

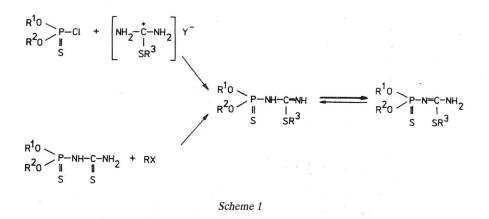
Synthesis and properties of new N-(O,O-dialkylthiophosphoryl)-S-alkyl and -aryl substituted isothioureas, prepared by the reaction of corresponding chlorothiophosphates with thiouronium salts or by the alkylation of appropriate thiophosphorylthioureas are described. Infrared, ultraviolet, 'H-n.m.r., and mass spectra of compounds prepared are interpreted. Also, the results obtained by testing the compounds on pesticidal activity are discussed.

Описаны свойства новых *N*-(*O*,*O*-диалкилтиофосфорил)-*S*-алкили -арилпроизводных изотиомочевины, синтезированных реакцией соответствующих хлортиофосфатов с тиоуроновыми солями или алкилированием соответствующих тиофосфорилтиомочевин. Дана интерпретация ИК, УФ, ¹Н-ЯМР и масс-спектров полученных соединений. Обсуждаются данные по испытанию их пестицидных свойств.

Extraordinarily good insecticidal and acaricidal properties of O,S-dimethyl phosphoroamidothioate, known under the names of Tamaron, Monitor [1, 2] and its acetyl derivative O,S-dimethyl N-acetyl phosphoroamidothioate, known as Acephate, Orthene [3, 4] initiated further synthesis on the basis of phosphoroamidothioates and compounds having a characteristic P-N=C grouping [5-15] which is also characteristic of phosphorylated isothioureas.

Cramer and Vollmar [16] carried out the synthesis of N-(O,O-diarylphosphoryl)-S-methyl(ethyl)isothioureas, by the action of diaryl chlorophosphate with methyl thiouronium sulfate or ethyl thiouronium bromide, in a heterogeneous mixture benzene—water in the presence of sodium hydroxide. Melnikov et al. [17] prepared N-(O-alkyl N-alkylamidothiophosphoryl)-S-alkylisothioureas by the reaction of O-alkyl N-alkylamidochlorothiophosphates with alkyl thiouronium salts in benzene under reflux in the presence of triethylamine.

In the present work synthesis, structure, and properties of N-(O,O-dialkyl-thiophosphoryl)-S-alkyl or -aryl substituted thioureas are described. The compounds were prepared according to Scheme 1



Experimental

O,O-Dimethyl chlorothiophosphate [18], O,O-diethyl chlorothiophosphate [18], O-methyl O-ethyl chlorothiophosphate [19], O-methyl O-isopropyl chlorothiophosphate [19], O-methyl O-isobutyl chlorothiophosphate [19], O-ethyl O-propyl chlorothiophosphate [20], O-ethyl O-isopropyl chlorothiophosphate [21], O,O-dipropyl chlorothiophosphate [22], O-propyl O-isopropyl chlorothiophosphate [20], O-ethyl O-phenyl chlorothiophosphate [23], O,O-diisopropyl chlorothiophosphate [24], O-isopropyl O-isobutyl chlorothiophosphate [20], O,O-diisobutyl chlorothiophosphate [24], and O,O-diphenyl chlorothiophosphate [25] were prepared according to the known methods, starting from phosphorus thiochloride and appropriate alcohol and phenol, respectively. Thiouronium salts were prepared by the reaction of thiourea with appropriate alkyl halogenides and dimethyl sulfate, respectively, in ethanol [26, 27]. N-(O,O-Diethylthiophosphoryl)thiourea was prepared by the reaction of O,O-dimethylthiophosphoryl isothiocyanate [28, 29] with amonia [30]. N,N-Dimethyl N-(O,O-dimethylthiophosphoryl)formamidine [31] was prepared by the reaction of O,O-dimethyl amidothiophosphate with dimethylformamide dimethyl acetale in methanol.

The course of the reaction and the purity of compounds were investigated by t.l.c. [Silufol R with a UV 254 luminiscence indicator or Silufol R without an indicator (Lachema, Brno) were used]. Chloroform, benzene, and mixtures of petroleum ether with acetone or of chloroform with ethanol were used as eluents. Detection was carried out by 0.5% petroleum ether solution of 2,6-dibromo-*N*-chloro-*p*-benzoquinoneimine (DQC) at 120°C for 2–5 min as well as by ultraviolet light (λ 254 nm).

Liquid compounds were purified by column chromatography on Silica gel L 100//160 mesh (Lachema, Brno) using gradient elution of benzene from 0 to 30% in acetone or chloroform. The stability of S-substituted isothioureas was tested on a MON Derivatograph, type 3427, thermodynamic balance using N-(O,O-diethylthiophosphoryl)-S-benzyliso-thiourea (XIV) (Fig. 1).

Rf 00 0.9 0.8 0.7 0.6 0.5 0.4 0.3 00 0.2 0.1 0.0 13 14 15 10 11

Fig. 1. Record of thermal stability of XIV.

Infrared spectra were recorded on either a Zeiss UR-20 or a Zeiss IR-71 instruments in the region 500—3800 cm⁻¹ for carbon tetrachloride and chloroform solutions and for pure liquids. The wavenumber calibration was checked against the spectrum of polystyrene and wavenumber measurements are believed to be accurate to ± 1 cm⁻¹.

Ultraviolet spectra were recorded with a Unicam SP 8000 in 1.0 cm cells within concentrations of 10^{-4} — 10^{-5} M in methanol.

¹H-n.m.r. spectra were recorded with a Tesla BS 487 C (80 MHz) with TMS as internal standard. Measurements were carried out for carbon tetrachloride, deuteriochloroform (99.5% of D isotope) and dimethyl sulfoxide solutions at 25°C.

Mass spectra were recorded with an AEI 902 S instrument operating at 70 eV, the temperature of the ionizing chamber 40°C.

Substituted isothioureas I-XXIX

A survey of compounds prepared according to one or two of the five methods described below is given in Table 1.

Method A

To a reaction mixture consisting of appropriate chlorothiophosphate (0.1 mole), thiouronium salt (0.1 mole), and potassium carbonate (0.1 mole) in a solvent as acetonitrile, acetone, ethyl methyl ketone, benzene or toluene, water (50 ml) was added with stirring.

					Tat	ole 1								
а 1916 г. –	-			Characterizati	on of the	synthes	ized co	mpoun	ds					
	R ¹	R ²	D3	F		Calc	ulated/f		N'-11	Mala 1.6	D	T 00	20	T 1
Com- pound	K.	K ²	R ³	Formula	М	% N	% P	% S	- Yield %	Method of preparation		<i>1</i> , °C	n ²⁰ _D	T.l.c. R _f
Ι	CH ₃	CH ₃	CH ₃	$C_4H_{11}N_2O_2PS_2$	214.26	13.05	14.44	29.9	67.8	Α	8	19	1.5631	0.06^{a} 0.07^{b}
						13.48	14.22	30.4						0.07°
II	CH_3	CH ₃	C ₂ H ₅ SCH ₂ CH ₂	$C_7H_{17}N_2O_2PS_3$	288.39	9.72	10.76	33.4	90.9	A	8	20	1.5958	0.07^{a} 0.07^{b}
						9.99	10.51	33.9						0.07°
III	CH ₃	CH ₃	PhCH ₂	$C_{10}H_{15}N_2O_2PS_2$	290.35	.9.64	10.61	22.09	51	A	3	21	1.6082	0.14^{a} 0.09^{b}
						9.91	10.40	22.65	43.1	В			с. <u>т</u>	0.09 0.17°
IV	CH ₃	C_2H_5	CH ₃	$C_5H_{13}N_2O_2PS_2$	228.29	12.28	13.56	28.12	69.3	A	7	20	1.5578	0.10^{a} 0.18^{b}
						12.50	13.90	28.60						0.18 0.16°
V	CH ₃	C_2H_5	PhCH ₂	$C_{11}H_{17}N_2O_2PS_2$	304.38	9.21	10.18	21.09	92.8	Α	5	20	1.5868	0.15^{a} 0.19^{b}
						9.43	10.53	21.60						0.19
VI	CH ₃	i-C ₃ H ₇	CH ₃	$C_6H_{15}N_2O_2PS_2$	242.31	11.55	12.79	26.5	95.0	A	6	30	1.5299	0.10^{a} 0.12^{t}
						11.83	12.50	24.9						0.12° 0.15°

Chem. zvesti 32 (4) 524-541 (1978)

					Table 1 (O	Continu	ed)							
	1	2	23	Ela	М	Calc	ulated/f		Yield	Method of	Reaction	T.°C	$n_{\rm D}^{20}$	T.l.c.
Com- pound	\mathbb{R}^1	R ²	R ³	Formula	M	% N	% P	% S	%	preparation			"B	R _f
VII	CH ₃	i-C ₃ H ₇	$C_2H_5SCH_2CH_2$	$C_9H_{21}N_2O_2PS_3$	316.48	9.52	9.90	32.2	92.8	Α	5.5	40	1.5572	0.14 ^a 0.17 ^b
						9.83	10.23	31.9						0.14 ^c
VIII	CH ₃	i-C ₃ H ₇	PhCH ₂	$C_{12}H_{19}N_2O_2PS_2$	318.41	8.80	9.73	20.01	92.9	Α	6	25	1.5820	0.18^{a} 0.17^{b}
						9.19	9.98	20.6						0.24 ^c
IX	CH₃	i-C₄H9	PhCH ₂	$C_{13}H_{21}N_2O_2PS_2$	332.43	8.43	9.32	19.3	81.2	В	13	81	1.5765	0.41
			-			8.87	1000	19.57						0.51 ^c
X	C_2H_5	C_2H_5	CH ₃	$C_6H_{15}N_2O_2PS_2$	242.31				59.9 58.0	A D	18	18	1.5437	0.10^{b}
						11.86	12.48	13.66	95.1	Ε				0.13°
XI	C_2H_5	C_2H_5	C_3H_7	$C_8H_{19}N_2O_2PS_2$	270.36	10.37	11.48	23.7	86.7	В	6	81	1.5368	0.16^{b}
						10.64	11.15	23.3						0.25°
XII	C_2H_5	C_2H_5	$C_2H_5SCH_2CH_2$	$C_9H_{21}N_2O_3PS_3$	316.44	8.85	9.80	30.22	75.9	Α	15	23	1.5587	0.08
						9.16	9.47	30.80						0.15 ^c
XII XIII	C_2H_5	C_2H_5	HOCH ₂ CH ₂	$C_7H_{17}N_2O_3PS_2$	272.34	10.30	11.39	23.58	73.5	С	12	75	1.5185	0.3 ^a 0.09 ^b
						10.63	11.09	23.91						0.10 ^c

528

L. KURUC, Š. TRUCHLIK, Š. KOVÁČ

					Table 1	(Contin	nued)							
		725					lated/fe							-
Com- pound		R ²	R ³	Formula	Μ	% N		% S	Yield %	Method of preparation		T, ℃	$n_{\rm D}^{20}$	T.l.c. R _f
XIV	C_2H_5	C_2H_5	PhCH ₂	$C_{12}H_{19}N_2O_2PS_2$	318.41	8.80	9.73	20.01	83	A	2	40	1.5800	0.23^{a} 0.17^{b}
						9.10	9.64	20.39						0.68 ^c
XV	C_2H_5	C_2H_5	NH ₂ COCH ₂	$C_7H_{16}N_3O_3PS_2$	285.34	14.17	10.88	22.5	53.1	С	10	75		0.02^{a} 0.07^{b}
						14.51	11.06	22.8						0.07 0.04 ^c
XVI	C_2H_5	C_2H_5	3,4-di-CH ₃ PhCH ₂	$C_{14}H_{23}N_2O_2PS_2$	346.46	8.08	9.24	18.51	89.1	Α	3	40	1.5912	0.26^{a} 0.15^{b}
						7.81	9.01	18.10						0.15° 0.22°
XVII	C_2H_5	C_2H_5	C ₂ H ₅ OCOCH ₂	$C_9H_{19}N_2O_4PS_2$	315.26	8.98	9.85	20.35	43.2	С	7	78		0.01^{a} 0.02^{b}
						8.70	10.18	20.81						0.02 ^c
XVIII	C_2H_5	C_3H_7	PhCH ₂	$C_{13}H_{21}N_2O_2PS_2$	332.43	8.43	9.32	19.3	91.4	Α	4	40	1.5975	0 32 ^a 0.69 ^b
				~		8.75	9.24	19.61						0.33 ^c
XIX	C_2H_5	i-C ₃ H ₇	CH ₃	$C_7 H_{17} N_2 O_2 P S_2$	256.34	10.93	12.07	25.0	66.8	A	10	20	1.5406	0.12^{a} 0.23^{b}
				×		10.84	12.28	25.51						0.11 ^c
XX	C_2H_5	i-C ₃ H ₇	C_3H_7	$C_9H_{21}N_2O_2PS_2$	284.39	9.84	10.27	22.5	92.2	A	11	19	1.5288	0.18^{a} 0.17^{b}
				ſ		10.23	10.51	22.08						0.24 ^c

Chem. zvesti 32 (4) 524-541 (1978)

530					T	able 1 (C	ontinue	ed) .							
	Com-	R ¹	\mathbb{R}^2	R ³	Formula	Μ	Calcu	lated/f	ound	Yield	Method of	Reaction	T, ℃	$n_{\rm D}^{20}$	T.l.c.
	pound						% N	% P	% S	%	preparation	time, h			$R_{\rm f}$
	XXI	C_2H_5	i-C ₃ H ₇	PhCH ₂	$C_{13}H_{21}N_2O_2PS_2$	332.43	8.43	9.32	19.3	94.1	A	9.5	20	1.5743	
							8.65	9.01	19.72						0.20 ^b 0.23 ^c
	XXII	C_3H_7	C_3H_7	PhCH ₂	$C_{14}H_{23}N_2O_2PS_2$	346.46	8.08	8.95	18.5	84.7	В	8	80	1.5709	
							8.31	8.64	19.1						0.12^{b} 0.28^{c}
	XXIII	C_3H_7	i-C ₃ H ₇	PhCH ₂	$C_{14}H_{23}N_2O_2PS_2$	346.46	8.08	8.95	18.5	83.5	В	8	80	1.5660	
							8.39	8.53	18.12						0.12^{b} 0.25^{c}
	XXIV	i-C ₃ H ₇	i-C ₃ H ₇	PhCH ₂	$C_{14}H_{23}N_2O_2PS_2$	346.46	8.08	8.95	18.5	78.1	В	30	80	1.5610	0.20 ^a
							7.81	8.58	18.95						0.15^{b} 0.21^{c}
	VVI	i-C-H-	i-C4H9	PhCH ₂	$C_{15}H_{25}N_2O_2PS_2$	360 49	7.77		17.81		A	12	40	1.5630	
	XXV	1-03117	1-04119	1 110112	0151125112021 52	500.47	7.42			20.0	71	12	10	1.0000	0.23^{b} 0.24^{c}
Che							1.42	8.93	18.2						
n. zves	XXVI	i-C ₄ H ₉	i-C ₄ H ₉	PhCH ₂	$C_{16}H_{27}N_{2}O_{2}PS_{2} \\$	374.51	7.48	8.27	17.12	73.3	В	20	80	1.5594	0.24^{a} 0.17^{b}
ii 32 (4							7.83	8.55	17.64						0.23°
1) 524-	XXVII	Ph	C_2H_5	CH ₃	$C_{10}H_{15}N_2O_2PS_2$	290.35	9.66	10.74	22.5	91.7	A	8	40	1.5927	
Chem. zvesti 32 (4) 524—541 (1978)							9.41	10.74	22.5				÷		0.35 ^b 0.29 ^c

Calculated/found \mathbb{R}^2 R^3 Yield Method of Reaction T, °C $n_{\rm D}^{20}$, T.l.c \mathbb{R}^1 Formula Μ Com-% N % P % S % preparation time, h $R_{\rm f}$ pound 40 1.6121 0.28ª XXVIII Ph C_2H_5 PhCH₂ $C_{16}H_{19}N_2O_2PS_2$ 366.45 7.64 8.45 17.5 82.5 A 7 0.13^b 7.41 8.69 17.9 0.32^c 6.7.6 7.47 15.45 97.6 10 17 0.28^{a} Ph Ph PhCH₂ C₂₀H₁₉N₂O₂PS₂ 414.50 A XXIX 0.08^{b} 6.79 7.23 15.83 0.30°

Table 1 (Continued)

Mobile phase: a) benzene; b) petroleum ether—acetone 9:1; c) chloroform.

Compounds II, VII, VIII, XIV, XVIII—XX, XXVII, XXVIII prepared in CH₃CN—H₂O 1:1; IV, VI, XII, XXV, XXIX, and XXI (B) in CH₃CN—H₂O 3:2; I, X (A) in toluene —H₂O 2:1; III (A) in toluene—water 1:1; III (B), IX, XI in CH₃CN; XIII, XV, XVII in C₂H₅OH; XXII—XXIV in CH₃COC₂H₅; XXI (A) in benzene—water 1:1.

For XV m.p. 81—82°C; XVII m.p. 65°C (decomposition); XXIX m.p. 72—74°C (heptane).

The stirring was continued at $20-50^{\circ}$ C and the course of the reaction was controlled by t.l.c. After completion of the reaction the product was extracted twice with chloroform (benzene) (50 ml), dried and the solvent was distilled off under reduced pressure. The excluded solid compounds were purified by crystallization and liquid compounds by column chromatography.

Method B

The reaction mixture of chlorothiophosphate (0.1 mole), thiouronium halogenide (0.1 mole), and triethylamine (0.2 mole) in organic solvent as ethyl methyl ketone, acetone or acetonitrile (100 ml) was heated to reflux. After completion of the reaction the salt formed was filtered off and the filtrate concentrated under reduced pressure. Chloroform (benzene) (100 ml) was added to the residue, washed with water and dried. The solvent was evaporated under reduced pressure. Technical products obtained were purified by column chromatography.

Reaction conditions were investigated with compound XIV (Table 2; Fig. 2).

Table 2

Experiment	Medium	Ratio of solvents	HCl bonding agent	<i>T</i> , ℃	Reaction time, h	Yield %
1	Ethyl methyl ketone	- E	NaHCO ₃	50 + 80	12 + 1.5	83.3
2	Benzene-water	1:1	NaHCO ₃	80	4	5-10
				(25)	(5)	(80.2)
3	Acetonitrile-water	1:1	K_2CO_3	50	3	83
4	Acetonitrile-water	1:1	K ₂ CO ₃	25	5	84.3
5	Acetonitrile-water	3:2	NaHCO ₃	50	3.5	86
6	Acetonitrile-water	3:2	$(NH_4)_2CO_3$	50	4	54.7
7	Acetonitrile-water	3:2	K ₂ CO ₃	40	3.5	86.8
8	Acetonitrile		$(C_2H_5)_3N$	81	6	85.5
9	Acetonitrile-water	3:2	K ₂ CO ₃	25	4.5	87.1
10	Benzene-water	1:1	NaOH	20	1.5	_
11	Benzene-water	1:1	K_2CO_3	25	8.5	72.9
12	Acetone (dried)		$2Na_2CO_3$	56	10	69.3

Conditions of preparation of compound XIV

Method C

To N-(O,O-diethylthiophosphoryl)thiourea (0.1 mole), ethanol (acetone, acetonitrile, ethyl methyl ketone) (100 ml), and potassium carbonate (0.1 mole), alkyl halogenide (0.11 mole) was added under stirring and the reaction mixture was heated to reflux. After completion of the reaction the solid compound was filtered off, the solvent distilled off under

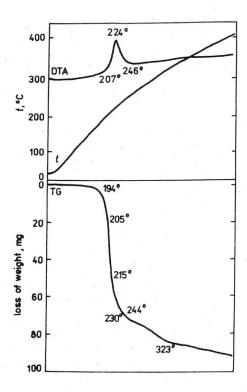


Fig. 2. T.I.c. of the technical products obtained by reaction of O,O-diethyl phosphorochloridothioate with S-benzylthiouronium chloride under conditions as shown in Table 2. Numbers of experiments 1–12:

13. (PhCH₂S)₂; 14. (C₂H₅O)₂P(S)Cl; 15. (C₂H₅O)₃PS; 16. XIV.

reduced pressure and benzene (chloroform) (100 ml) was added. After washing the solution with water and drying, the solvent was distilled off under reduced pressure and compounds were purified by column chromatography.

Method D

To N-(O,O-diethylthiophosphoryl)thiourea (0.1 mole) and potassium carbonate (0.11 mole) in acetone (200 ml) dimethyl sulfate (0.11 mole) was added and the reaction mixture was heated to reflux. After completion of the reaction, the salt formed was filtered off, the filtrate was concentrated under reduced pressure. To the residue benzene (100 ml) was added and after washing with water and drying, benzene was evaporated under reduced pressure.

The crude product was purified by column chromatopraphy to afford 14.1 g (58%) of compound which is identical with compound X prepared according to methods A and E.

Method E

To N-(O,O-diethylthiophosphoryl)thiourea (0.1 mole) dissolved in ether (100 ml) ethereal solution (150 ml) of diazomethane (0.12 mole) was added at room temperature under stirring. After 2 h mixing ether was distilled off and a viscous liquid was obtained (22.9 g) which was purified. Its n_D^{20} , R_f value, and infrared spectra were identical with those of compound X prepared according to methods A and D.

Preparation of N-(O,O-dimethylthiophosphoryl)-S-benzylisothiourea (III)

To S-benzylisothiourea (33.2 g; 0.2 mole), water (200 ml), and toluene (200 ml) dimethyl chlorothiophosphate (16.1 g; 0.1 mole) was added at room temperature within 10 min under stirring. After 2 h mixing a toluene layer was separated, dried and toluene was distilled off under reduced pressure affording a viscous liquid (17.8 g; 61.4%). Its $n_{\rm D}^{20}$, $R_{\rm r}$ value, and infrared spectra were identical with those of compound *III* prepared according to methods A and B.

Preparation of N-[N'-(O,O-diethylthiophosphoryl)thiocarbamoyl]-N'',N''-dimethylformamidine

To N-(O,O-diethylthiophosphoryl)thiourea (11.4 g; 0.05 mole) in methanol (100 ml) dimethylformamide dimethyl acetale (6.6 g; 0.55 mole) was added under stirring within 10 min while the temperature was increased from 16 to 24°C. The stirring was continued for further 4 h at room temperature and after standing overnight a white crystalline compound was filtered off, yield 13.4 g (94.7%), m.p. 109–111°C.

For $C_8H_{18}N_3O_2PS_2$ (283.36) calculated: 14.85% N, 10.92% P, 22.7% S; found: 14.41% N, 10.63 % P, 23.1% S.

Evaluation of pesticidal activity

Insecticidal activity of compounds studied was tested on *Musca domestica L., Calandra granaria L., systemic insecticidal activity on Macrosyphoniella sanborni THEOB., acaricidal activity on Tetranychus urticae* KOCH, ovicidal activity on eggs of Tetranychus urticae KOCH, and contact insecticidal activity on *Aphis fabae* scop. Fungicidal activity was tested *in vitro* as well as *in vivo*. The inherent activity was tested on the spores of fungi *Sclerotinia fructicola* WINT., *Aspergillus niger* TIEGH, *Fusarium nivale* (FR.) CES., *Alternaria* sp., *Stemphylium sarcinoformae* (CAV.) WITHSHIRE using the Sharvell method. The antipowdery mildew activity was tested on the living plants of barley, variety of Dunajský trh (*Erysiphe graminis* DC.), on cucumbers, variety of Znojemské (*Erysiphe cichoracearum* DC.), and on tomatoes (*Phytophtora infestans* DE BY). Herbicidal activity was tested on *Avena sativa, Polygonum persicaria* L., *Fagopyrum sagitatum* L., and *Sinapis alba* L. using a preemergence method into the soil as wel as a postemergence method into the leaf. Methods for testing pesticidal activity on the individual test objects were reported previously [32, 33].

Results and discussion

By methods A and B, starting from chlorothiophosphates and thiouronium salts, concomitant impurities, O, O, O-trialkyl thiophosphates, were removed from the

products by distillation under reduced pressure. The influence of reaction conditions on the course of the reaction was followed in detail by the reaction of O,O-diethyl chlorothiophosphate with benzyl thiouronium chloride (Fig. 1; Table 2). The spot with $R_f 0.9$ was found to be dibenzyl disulfide which was proved by comparing melting points, R_f value in various systems, and infrared spectra with those of standard. The reaction first led to the formation of phenyl methanethiol which under influence of atmospherical oxygen is very readily oxidized to dibenzyl disulfide especially if amines are present [33]. The formation of thioles from thiouronium salts in alkaline medium is utilized in their preparation [34, 35], as alkaline hydroxide is not suitable for bonding hydrogen chloride. Therefore, the optimum medium was found to be acetonitrile—water, in the presence of potassium carbonate to bond hydrogen chloride. The amount of dibenzyl disulfide linearly increases with temperature and reaction time.

As it appears from the data listed in Table 2, the influence of water on the course of the reaction is primarily important since water is a highly polar solvent and thiouronium salts and carbonates are readily soluble in water. This has been confirmed by experiment No. 8 (Table 2) where acetonitrile and triethylamine were used as a reaction medium. Since the reaction was carried out at 81°C, 6 h were necessary for the reaction to be completed.

Thiophosphorylisothioureas were alkylated by alkyl halogenides (C), dimethyl sulfate (D), and diazomethane (E). Ethanol and potassium carbonate were found to be the most suitable reaction medium. By using alkyl iodides and dimethyl sulfate, the compounds were the most contaminated by products formed by side reactions since the second nucleophilic centre can react

The purest compounds were obtained by using diazomethane. Thiophosphorylisothioureas prepared according to methods C and D had to be purified by column chromatography.

The structure of synthesized compounds was determined by i.r., u.v., ¹H-n.m.r., and mass spectroscopy. In the infrared spectra of thiophosphorylisothioureas having a free amido group four absorption bands are observed in the region $3200-3500 \text{ cm}^{-1}$. These bands can be assigned to the stretching N—H vibrations of amido and imido groups (Table 3).

Chem. zvesti 32 (4) 524-541 (1978)

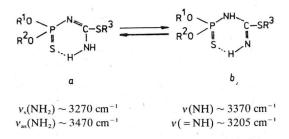
.

Table 3

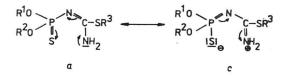
C	$\tilde{\nu}, \mathrm{cm}^{-1}$										
Compound -	$\delta(\rm NH)_2$	v(C=N)	v(=NH)	$v_{\rm s}({\rm NH_2})$	v(NH)	$v_{\rm as}(\rm NH_2)$					
III	1552	1627	3207	3276	3372	3468					
V	1556	1629	3208	3276	3370	3474					
VI	1551	1622	3204	3260	3376	3462					
VII	1554	1626	3208	3276	3372	3473					
IX	1550	1626	3196	3262	3368	3462					
X	1556	1628	3203	3270	3368	3470					
XI	1553	1626	3200	3273	3370	3472					
XII	1550	1624	3198	3264	3371	3469					
XIV	1550	1622	3205	3250	3372	3470					
XVI	1553	1626	3205	3275	3378	3475					
XX	1552	1626	3200	3264	3377	3470					
XXI	1551	1630	3205	3255	3377	3472					
XXII	1557	1621	3203	3262	3377	3470					
XXIII	1544	1622	3200	3265	3373	3470					
XXIV	1548	1626	3200	3270	3370	3474					
XXV	1547	1624	3204	3272	3369	3472					
XXVI	1550	1623	3202	3274	3367	3473					
XXVII	1553	1618	3195	3270	3380	3471					
XXVIII	1549	1615	3200	3270	3379	- 3475					
XXIX	1543	1620	3200	3268	3380	3471					

Infrared spectral data of the studied compounds (in CCl₄)

Compounds investigated can exist in two tautomeric forms

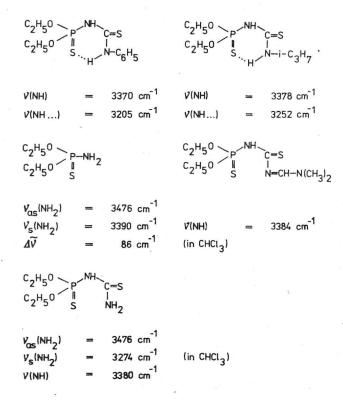


Tautomer *a* seems to be thermodynamically more stable than tautomer *b* in consequence of the presence of conjugated system. The large wavenumber difference between the $v_{as}(NH_2)$ and $v_s(NH_2)$ bands can be explained by the contribution of the structure *c*



The conditions for intramolecular hydrogen bond formation seem to be better in the case of tautomer a since hydrogen bond is a part of the conjugated system (prolonged conjugation).

In assigning the bands in the region of 3200–3500 cm^{-1} we used the spectra of model compounds in CCl₄



The $v_s(NH_2)$ and $v_{as}(NH_2)$ bands are observed at higher (by $\sim 20 \text{ cm}^{-1}$) and lower (by $\sim 10 \text{ cm}^{-1}$) wavenumbers in chloroform, respectively, compared with those in carbon tetrachloride. However, the intensity of the bands differs only slightly in these solvents. On the other hand, a significant change of the NH bands is observed in dioxan and tetrahydrofuran. The band at 3470 cm⁻¹ is not present in the spectra, however a significantly strong band is observed at 3350 cm⁻¹. The intensity of the NH₂ band at 3280 cm⁻¹ recorded for chloroform solution has been

T	a	b	le	4

Compound	a a		ć	ð(p.p.m.)	e			Solvent
III	NH ₂	CH ₃ O	SCH ₂	Ph				CDCl ₃
	6.82 (2H, bs)	3.60 (d)	4.12 (s)	7.2 (m)				
VIII	NH_2	CH_3CH	CHO	CH ₃ O	CH_3CH_2	CH_3CH_2	CH ₂ S	CDCl ₃
	7.00 (2H, bs)	1.36 (d)	4.79 (m)	3.73 (d)	1.31 (t)	2.64 (m)	2.80 (m)	
XVIII	NH_2	CH ₃ CH ₂	CH ₂ O	CH ₂ S	Ph			CDCl ₃
	6.9 (2H, bs)	1.29 (t)	4.02 (m)	4.16 (s)	7.24 (m)			
XXI	NH_2	CH_3	CH ₂ O	CHO	CH ₂ S	Ph		CDCl ₃
	6.95 (2H, bs)	1.2	4.05 (m)	4.66 (m)	4.15 (s)	7.23 (m)		
XXVIII	NH_2	CH_3CH_2	CH ₂ O	CH ₂ S	Ph			CDCl ₃
	7.08 (2H, bs)	1.19 (t)	4.05 (m)	3.98 (s)	7.08 (m)			
XXIX	NH ₂	CH ₂ S	Ph					DMSO
	7.77 (2H, bs)	4.05 (s)	7.24 (m)					

¹H-n.m.r. spectral data of the studied compounds

Observed multiplicities: s - singlet, d - doublet, bs - broad singlet, t - triplet, m - multiplet.

Table 5

Ultraviolet spectral data of the studied compounds (in methanol)

Compound	λ _{max} nm	log ε	λ _{max} nm	log <i>ε</i>
III	205	4.28	233	4.05
VII	211	4.24	230	4.04
XIV	212	4.26	235	3.97
XV	211	4.32	239	3.97
XVII	212	4.26	239	3.90
XIX	208	4.02	230	4.01
XXI	210	4.25	235	4.02
XXII	205	4.24	235	3.96
XXIII	207	4.32	236	4.01
XXIV	205	4.23	236	3.90
XXVII	210	4.20	232	4.05
XXVIII	211	4.35	236	4.08
XXIX	211	4.47	236	4.12

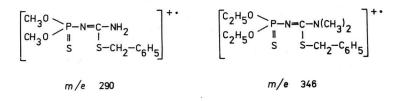
 ε in l mol⁻¹ cm⁻¹.

found to differ slightly showing that the observed change of tautomeric equilibrium has not occurred. Thus, the $v_{as}(NH_2)$ band, in consequence of the interaction of the NH bonds with the oxygen atom of dioxan and tetrahydrofuran has been shifted to lower wavenumbers. From the comparison of the infrared spectra of prepared and model compounds it appears that compounds studied exist mainly in structure *a*.

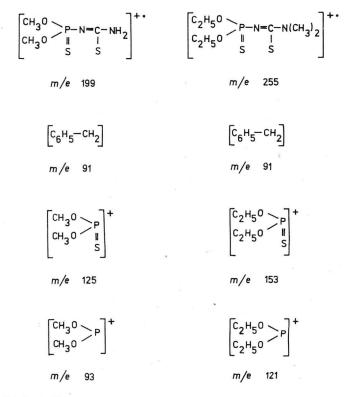
¹H-n.m.r. spectra of compounds investigated point out to the presence of the NH_2 groups. A wide two-proton resonance signal at 7.0 p.p.m. observed in the spectra supports this conclusion. No significant changes are observed in the ¹H-n.m.r. spectra on changing the polarity of the solvent (Table 4).

In the ultraviolet spectra of compounds studied (Table 5) very intense absorption bands are observed in the region of 220–240 nm (log $\varepsilon = 3 \rightarrow 4$), which adds a further evidence that compounds exist mainly in structure *a*.

In the mass spectra of compounds



these significant peaks are observed



Ľ. KURUC, Š. TRUCHLÍK, Š. KOVÁČ

The intensity of the peak with m/e 125 is much higher than that of the peak with m/e 153, which points out to the higher strength of the P—N bond in the case of the compound with m/e 346, which is consistent with electron effects of the substituents.

An acaricidal-ovicidal activity of thiophosphorylisothioureas was found to be higher than that of thiophosphorylthioureas. However, none of the compounds synthesized reached the activity of standards used (fenitrothion, malathion, and carbophenothion). In the tests for ovicidal activity (on eggs of *Tetranychus urticae* KOCH) compound XIV was found to be most active and somewhat weaker activity was shown by compounds V, XI, XV, XVI, XXI, and XXVIII. In the tests for acaricidal activity (on *Tetranychus urticae* KOCH) compounds III, VII, XIV, XVII, XX, and XXI were the most active but they did not reach the activity of the standards used.

Acknowledgements. We wish to thank Dr M. Holík of Research Institute of Pure Chemicals, Lachema, Brno for recording and interpreting the ¹H-n.m.r. spectra, coworkers of the biological laboratory and analytical laboratory, all of Research Institute of Agrochemical Technology for testing compounds on pesticidal activity and analyses and recording some i.r. and u.v. spectra.

References

- 1. Hamman, I., Pflanzenschutznachrichten Bayer 23, 140 (1970).
- 2. Quistad, G. B., Fukuto, T. R., and Metcalf, R. L., J. Agr. Food Chem. 18, 189 (1970).
- 3. Etter, G. E. and Tissier, J., Meded. Fac. Landbouwrwetensch Rijksuniv. Gent 38, 1145 (1973); Chem. Abstr. 86, 614 (1974).
- 4. Kubala, V. and Labušová, D., Agrochémia (Bratislava) 16, 50 (1976).
- 5. Hofmann, H. and Hamman, I., Ger. 2116690: Chem. Abstr. 78, 15507 (1973).
- 6. Gutmann, A. D., Fr. 2163543; Chem. Abstr. 80, 3630 (1974).
- 7. Hoffmann, H., Hamman, I., and Unterstenhöffer, G., Ger. 2118469; Chem. Abstr. 77, 15555 (1973).
- 8. Bader, J., Ger. 2261230; Chem. Abstr. 79, 65824 (1973).
- 9. Addor, R. W., Fr. 1562299.
- 10. Mihailowski, A., U.S. 3876781.
- 11. Anders, B., Federmann, M., and Kühle, E., Swiss 440260.
- 12. Granov, A. F., Razvodovskaya, L. V., Kiselev, L. A., and Melnikov, N. N., Zh. Obshch. Khim. 44, 533 (1974).
- 13. Rabinder, K. and Burkhardt, C. B., J. Econ. Entomol. 66, 181 (1973).
- 14. Addor, R. W., J. Heterocycl. Chem. 7, 381 (1970).
- 15. Pasarela, N. R. and Orlowski, E. J., *Plant. Growth Regul.* 7, 231 (1973); *Chem. Abstr.* 80, 104701 (1971).
- 16. Cramer, F, and Vollmar, A., Chem. Ber. 91, 919 (1958).
- 17. Melnikov, N. N., Andreeva, E. I., Krylova, T. P., Vladimirova, I. L., Pronchenko, T. S., U.S.S.R. 222373; ref. Biul. Izobr. No. 23, p. 14 (1968).

- 18. Truchlik, Š. et. al., Czech. 166992 (1975).
- 19. Melnikov, N. N., Mandelbaum, Ya. A., and Zaks, P. G., Zh. Obshch. Khim. 29, 522 (1959).
- 20. Kuruc, E., Thesis. Faculty of Natural Sciences, Komenský University, Bratislava, 1975.
- 21. Melnikov, N. N. et. al., Zh. Obshch. Khim. 27, 1908 (1957).
- 22. Toy, A. D. F. and McDonald, G. H., Brit. 2715136; Chem. Abstr. 50, 5724 (1956).
- 23. Tabor, E. J., Ger. 1252667; U.S. 3163668; Chem. Abstr. 62, 7684f (1965).
- 24. Hechenbleikner, I., Ger. 819999; Brit. 646188; Chem. Abstr. 45, 5713 (1951).
- 25. Lecog, J. and Todd, A. R., J. Chem. Soc. 1954, 2381.
- 26. Shildneck, P. R. and Windus, W., Organic Syntheses, Coll. Vol. II, p. 411. J. Wiley, New York, 1948.
- 27. Vögel, A. I., A Textbook of Practical Organic Chemistry, p. 840. Longmans, London, 1956.
- 28. Price, G. A., Swiss 510695.
- 29. Schrader, G., Ger. 952085; Chem. Zentralbl. 1957, 6265.
- 30. Schrader, G., Ger. 952712; Chem. Abstr. 53, 7209 (1959).
- 31. Beringer, E., Kristiansen, O., and Rüfenacht, K., Ger. 2312738; U.S. 3882103; Chem. Abstr. 79, 137290 (1973).
- 32. Demečko, J. and Konečný, V., Agrochémia (Bratislava) 10, 5 (1970).
- Furdík, M., Konečný, V., Šály, A., and Truchlik, Š., Acta Facult. Rer. Natur. Univ. Comenianae (Chimia) 12, 45 (1968).
- 34. Märher, F., Justus Liebigs Ann. Chem. 136, 75 (1865).
- 35. Vögel, A. I., A Textbook of Practical Organic Chemistry, p. 481. Longmans, London, 1956.

Translated by Š. Kováč